



Representative results in the 27 Member States of the European Union





Package including results for the **EU27**

Opinion Poll Design



The pan-European perception poll was conducted through the use of an EUwide omnibus survey. Interviews were conducted by TNS partner institutes in the 27 European Member States.

Universe:

population aged 18+ with usual place of residence in the territory of the EU - Member States and in full command of the resp. national language(s)

Sample:

Representative random sample in each of the EU Member States (except for the Netherlands, Hungary, Greece and Belgium where a representative quota sample was drawn)

Method of data collection:

CATI (Computer-Assisted Telephone Interviews) in 19 Member States. In Bulgaria, Estonia, Hungary, Latvia, Lithuania, Poland, Slovakia and Romania, interviews were conducted Face to Face because of lower telephone penetration rates.

Sample size:

27.106 Interviews (appr. 1.000 interviews per country)

Fieldwork period:

March 24 - May 12 2009

Margin of error:

0,3* to 0,6**percentage points (total EU27)
1,4* to 3,1**percentage points (national sample)





Questionnaire Overview

- (1) If you were deciding whether to take a new job, which two of the following would most influence your decision? (Salary | Safe and healthy working conditions | Job security | Working hours | Others | None of these | Don't know/ no answer)
- (2) In general, to what extent do you think that ill health is caused by the job people have? (A great deal | To some extent | Not really | Not at all | Don't know/ no answer)
- (3) Do you think that over the last 5 years health and safety at work in your country has got ...? (Much better | Better | Worse | Much worse | Don't know/ no answer)
- (4) Regarding safety and health risks at the workplace; do you consider yourself ...? (Very well informed | Fairly well informed | Not very well informed | Not at all informed | Don't know/ no answer)
- (5) Do you expect or not that safety and health conditions at work in your country might deteriorate due to the economic crisis? (A great deal | To some extent | Not really | Not at all | Don't know/ no answer)





European Agency for Safety and Health



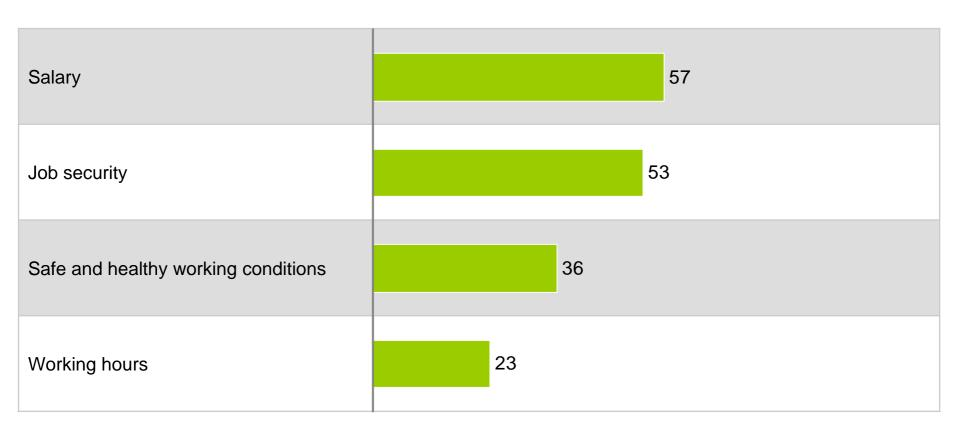
Decisive factors when looking for a new job



Decisive factors when looking for a new job – EU27



If you were deciding whether to take a new job, which two of the following would most influence your decision (max. two answers)?







Decisive factors when looking for a new job – EU27



If you were deciding whether to take a new job, which two of the following would most influence your decision (max. two answers)?

	TOTAL	Gender		Full-time education finished at age			Occupation				
		Male	Female	15	16-19	20+	Self- employ- ed	Employ- ed	Manual worker	Non active	
Salary	57	61	53	50	60	56	59	61	68	51	
Job Security	53	55	51	54	55	51	47	56	53	52	
Safe & healthy working conditions	36	35	38	41	34	37	37	34	32	40	
Working hours	23	19	26	17	22	26	24	26	22	20	



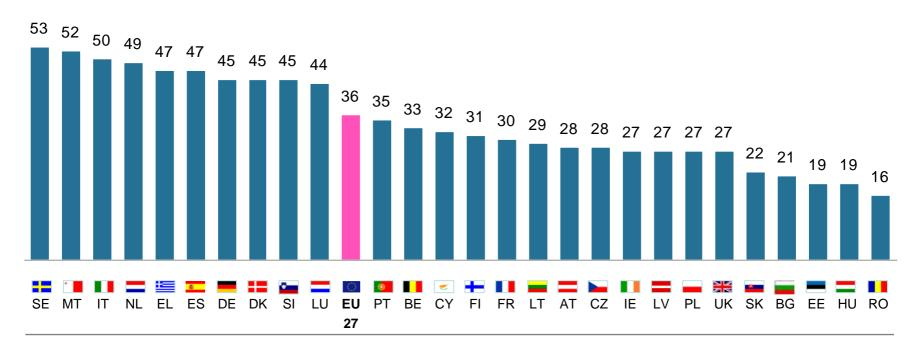


Decisive factors when looking for a new job – EU27



If you were deciding whether to take a new job, which two of the following would most influence your decision (max. two answers)?

- Safe and healthy working conditions -



Bottom line shows rank of safe and healthy working conditions among 4 factors including also salary, job security and working hours:







Work as a cause of ill health



Work as a cause of ill health – EU27



In general, to what extent do you think that ill health is caused by the job people have?

A great deal	28
To some extent	47
Not really	15
Not at all	6





Work as a cause of ill health – EU27



In general, to what extent do you think that ill health is caused by the job people have?

	TOTAL	Gender		Full-time education finished at age			Occupation				
		Male	Female	15	16-19	20+	Self- employ- ed	Employ- ed	Manual worker	Non active	
A great deal	28	27	29	32	28	28	29	27	31	28	
To some extent	47	46	48	39	48	50	45	50	46	46	
Not really	15	16	14	13	16	15	17	15	13	15	
Not at all	6	7	5	9	5	5	5	5	6	6	

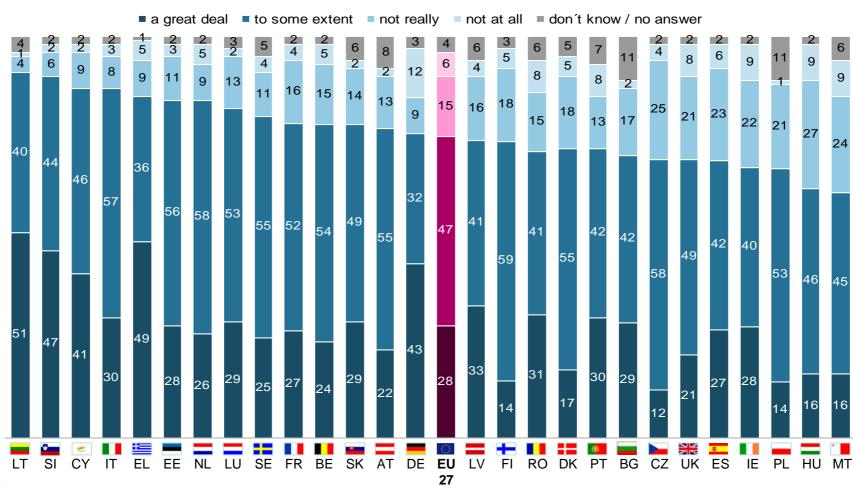




Work as a cause of ill health – EU27



In general, to what extent do you think that ill health is caused by the job people have?





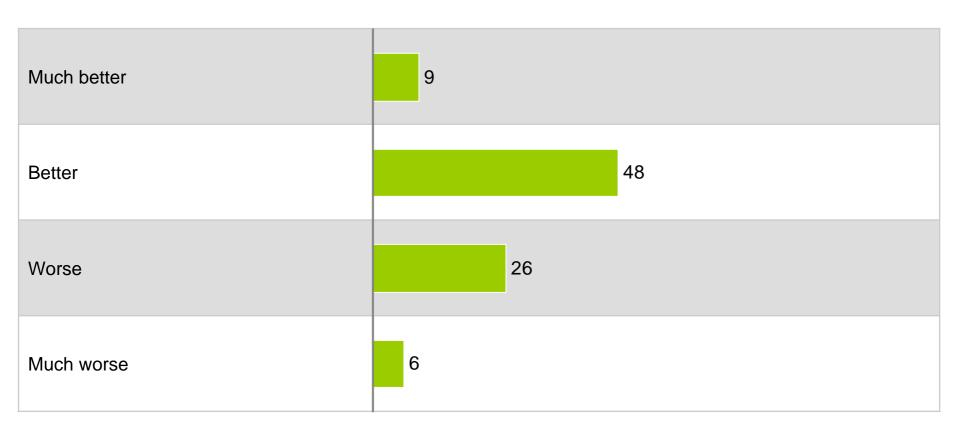




Development of safety and health risks











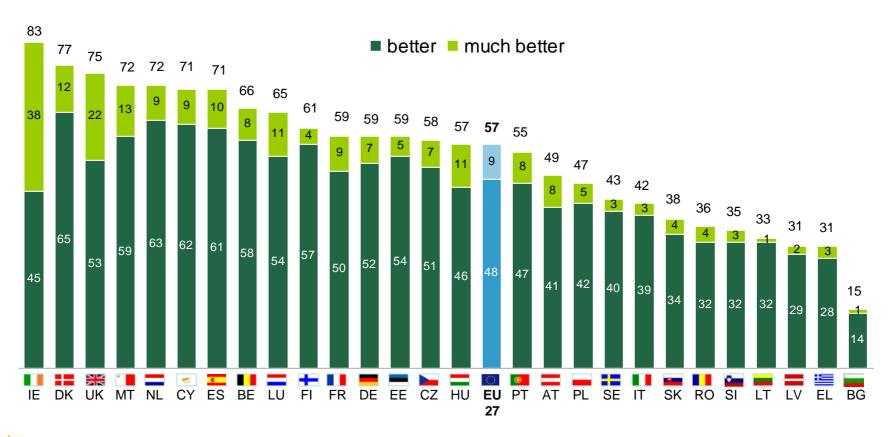


	TOTAL	Gender		Full-time education finished at age			Occupation				
		Male	Female	15	16-19	20+	Self- employ- ed	Employ- ed	Manual worker	Non active	
Much better	9	11	7	11	9	8	12	10	9	7	
Better	48	51	45	42	48	51	47	54	51	43	
Worse	26	22	29	26	25	26	23	24	26	27	
Much worse	6	6	6	7	6	6	8	5	7	7	





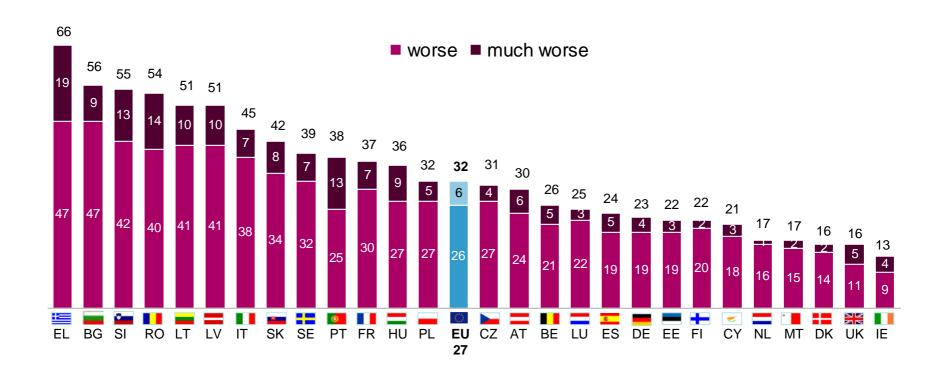


















Impact of the Economic Crisis



Impact of the Economic Crisis – EU27



Do you expect or not that safety and health conditions at work in (YOUR COUNTRY) might deteriorate due to the economic crisis:

A great deal	21
To some extent	40
Not really	23
Not at all	11





Impact of the Economic Crisis – EU27



Do you expect or not that safety and health conditions at work in (YOUR COUNTRY) might deteriorate due to the economic crisis:

	TOTAL	Gender		Full-time education finished at age			Occupation				
		Male	Female	15	16-19	20+	Self- employ- ed	Employ- ed	Manual worker	Non active	
A great deal	21	21	22	27	21	20	22	19	23	23	
To some extent	40	39	41	38	39	41	38	40	39	40	
Not really	23	23	23	18	24	25	23	26	22	21	
Not at all	11	13	9	11	11	11	13	13	10	9	

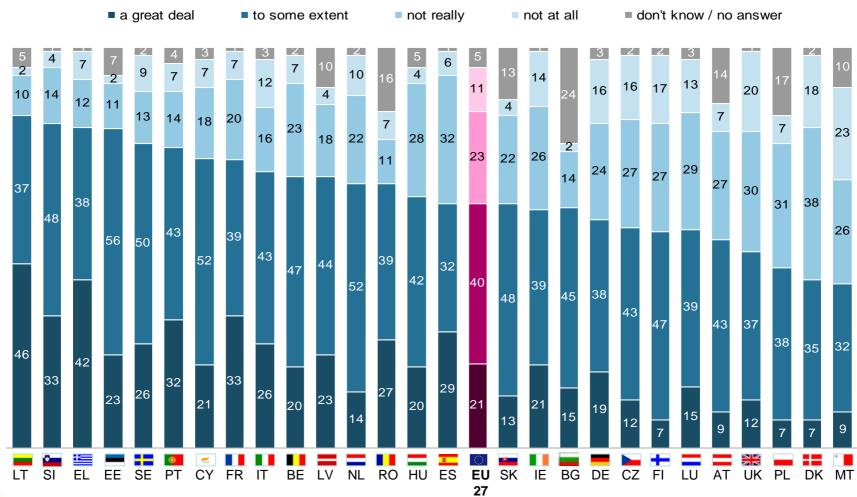




Impact of the Economic Crisis – EU27



Do you expect or not that safety and health conditions at work in (YOUR COUNTRY) might deteriorate due to the economic crisis:









Level of information about safety and health risks at work



Level of information – EU27



Regarding safety and health risks at the workplace, do you consider yourself...?

Very well informed	20
Fairly well informed	46
Not very well informed	22
Not at all informed	6





Level of information – EU27



Regarding safety and health risks at the workplace, do you consider yourself...?

	TOTAL	Gender		Full-time education finished at age			Occupation				
		Male	Female	15	16-19	20+	Self- employ- ed	Employ- ed	Manual worker	Non active	
Very well informed	20	23	17	17	20	23	25	28	20	13	
Fairly well informed	46	48	44	37	48	50	50	51	52	40	
Not very well informed	22	19	25	26	20	20	18	16	20	27	
Not at all informed	6	5	7	10	5	4	3	3	5	8	





Level of information – EU27



Regarding safety and health risks at the workplace, do you consider yourself...?

